ILLINOIS MIDDLE MARKET INDICATOR

3Q 2015

ILLINOIS **GROWTH**

Revenue Growth vs. National

6.8%

ILLINOIS MIDDLE MARKET GROWTH **OVER THE PAST 12 MONTHS**

7.2%

Past 12 Months **National**

3.2%

ILLINOIS MIDDLE MARKET GROWTH **OVER THE NEXT 12** MONTHS

4.1%

Next 12 Months National

Employment Growth

ILLINOIS MIDDLE MARKET GROWTH OVER THE PAST 12 MONTHS

Past 12 Months National

ILLINOIS MIDDLE MARKET GROWTH **OVER THE NEXT 12 MONTHS**

3.2%

Next 12 Months **National**

Illinois companies less confident in Preparing for growth through national and local economies capital investment



GLOBAL ECONOMY



NATIONAL ECONOMY

LOCAL ECONOMY

69%

Over half of middle market companies in Illinois are poised to invest.



| | | | | | | | | VS. NATIONAL MIDDLE MARKET | | | | | | | | |

49%

72%

81%

FOR MORE INFORMATION VISIT MIDDLEMARKETCENTER.ORG







MEET ILLINOIS' MIGHTY MIDDLE MARKET

Illinois' Middle Market Defined

ANNUAL REVENUE

\$10MM—\$1B

5







MORE THAN

6,500

BUSINESSES



GENERATES NEARLY

\$300B

IN ANNUAL REVENUE



REPRESENTS

1.1%

OF ALL ILLINOIS COMPANIES



EMPLOYS

31%

OF THE ILLINOIS WORKFORCE



GENERATES

20%

OF ALL ILLINOIS
BUSINESS REVENUE



Diverse



construction **6.6%**



FINANCE & INSURANCE

7.2%



7.5%



PROFESSIONAL SERVICES

7.1%



RETAIL TRADE

9.0%



MANUFACTURING

21.4%



WHOLESALE TRADE

13.9%



TRANSPORTATION & WAREHOUSING

3.3%

SOURCE: 2014 D&B DATA

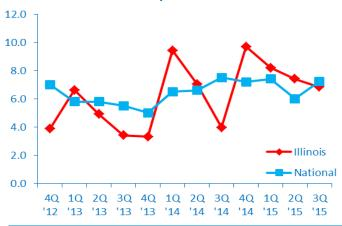
ILLINOIS
MIDDLE
MARKET
INDICATOR

3Q

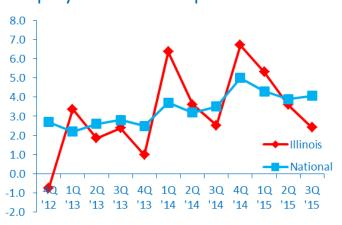
2015

ILLINOIS GROWTH VS. NATIONAL

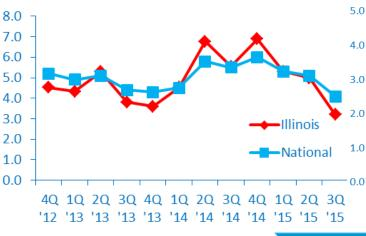
Revenue Growth past 12 months



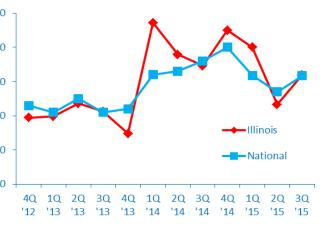
Employment Growth past 12 months



Revenue Growth next 12 months



Employment Growth next 12 months



FOR MORE INFORMATION VISIT MIDDLEMARKETCENTER.ORG



In Collaboration With



